

In Science & Technology A peer reviewed international journal ISSN: 2457-0362

www.ijarst.in

Personal Nutritionist Diet Recommendation System Based on User Health Information ¹Saleha Farha, ²Renu Sree Vundamodugula , ³Sai Divya Revuri, ⁴Vyshnavi Katkam

¹ Assistant Professor, Department of Information Technology, Bhoj Reddy Engineering

College for Women, Vinay Nagar, Hyderabad

^{2,3,4} Student, Department of Information Technology, Bhoj Reddy Engineering College for Women, Vinay Nagar, Hyderabad

ABSTRACT

Diet recommendation system can be expected for a better solution for people healthy eating habits. Due to busy lifestyle healthy eating habits are overlooked. With this unhealthy eating habits, we get health problems. This system provides functionalities to change their eating behavior in positive ways. Healthy living is a biggest factor in these days. A small change can have a big impact in our health. The system is constructed on USDA dataset, grocery data, consumed food and user's quetelet Index (BMI). Most recommendations suggest proper diet plan for individual users quetelet Index (BMI value), and food consumed that day and our system suggests the remaining nutrition food suggestions to fill that day dietary food recommendations. The body quetelet Index (BMI) is used to assess user's body fat. The user's diet recommendations are varied with interested food of user. Grocery data is varied with continuous data collection given by the user. This application will help users to structure diet recommendations according to various individual factors which include food suggestions, nutrition's, deficiencies, quetelet Index (BMI) and tracking of his food habits of the user.

Key words: Food, Nutrients, recommendations, USDA, BMI.

1. INTRODUCTION

Balanced nutrition is important aspect of healthy lifestyle for peoples. Along with balanced diet, a regular physical exercise is crucial for healthy life. Now a day's nutrition and health are often overlooked.

The majority people suffering with diabetes, heart disease, cancer, stroke etc. The diseases are almost directly related to unhealthy eating habits. So, our body needs nutrients to stay healthy, and food supplies essential nutrients that stop us from getting sick. A healthy, balanced diet will usually include vitamins, minerals, protein, healthy fats, proteins, carbohydrates, and fiber. A healthy food pyramid is combination of plant foods, moderate amount of animal products. Which includes vegetables, grains, fruits, oils and sweets, dairy, meat and beans. Generally, a person remains unaware of major causes behind deficiency or excess of various vital substances, such as calcium, proteins, and vitamins, and how to normalize such substances through balanced diet.

With the advantage of technology, the people can leave a healthier lifestyle. In this project to build a system that will aim to recommend appropriate nutrition intake to its users based on body mass index (BMI) and grocery data preferences. BMI calculate weight status categories



In Science & Technology A peer reviewed international journal ISSN: 2457.0362

www.ijarst.in

which includes underweight, healthy weight, overweight, obese. Grocery data includes seasonal food, user's intreated food, plant foods and animal products. This project will help users' daily diet recommendations along with BMI range, healthy food choice, eating behaviour, health problems, and to change user behaviour.

2. RELATED WORK

Raciel yera toledo proposed a food recommender system considering nutritional information and user preferences. The meal plan for the user recommended using users' preferences. This tool manages both user preferences and nutritional information.

Vijay Jaiswal proposing a healthy food habits, eating patterns and calories burned count can be intake of nutrients and so on using the data mining tools. In this tool the hidden patterns and customer food taking habits are found from different data sources. In this tool decision tree learning algorithm, Random Tree algorithms are used on different datasets.

H. Jiang proposed a system to calculate the daily calorie demand. The Knapsack algorithm is used for recommended diet combinations of users. Different from other diabetic diet recommendation systems, this system can rank the recommended diet combinations using TOPSIS algorithm according to user's food nutrition.

Jung-Hyun Lee proposed a customized diet recommendation service managing heart diseases. This service provides customers customised general information, family history of diseases, seasonal food intakes.

Rung-Ching Chen construct a recipe ontology that defines some common diseases healing with verity of food recommendations and an inference engine for customer health condition and a recipe ontology can be used for proper recipe recommendations on food priorities.

FidelsonTanzil uses ABC algorithm to extract information from database according to user's requirements. Kmean and SOM algorithms are used on datasets.

Mohd Afisi projected ABC algorithm in Data Mining and tested compared to six traditional classification algorithms successfully and ABC proved as a suitable algorithm for recommendation.

Xiaoyan Gao proposed the food recommendation problem on user choice recipe recommendation factors. By using a neural network-based solution on Ordered diet Recommendation.

Raza Yunus proposed a system to estimate the food attributes such as ingredients and nutritional values of food are classified using the input image of food. This method works on deep learning models for accurate food identification.

Omar Arif proposed system to implement a mobile application in the healthcare sector. The mobile-based application takes the image of the meal and presents approximate ingredients and nutritional values in food.

Volume 15, Issue 04, April 2025



3. PROPOSED MODEL

This proposed model is solution to diet recommendations and it has a huge scope to give better nutrient diet for people.

USDA nutrient dataset will be used in calculating the recommendation diet for user. Grocery data set consisting of a user choice of food as intake. USDA database is responsible for maintain nutrition factors for every individual food item. The input values will be based on USDA id for every 100 grams. The values required in calculating BMI (body mass index) need to be given as an input which will be utilised in calculating the final diet recommendations. The second input while calculating the diet recommendation for the user is based on the consumed food for that day. While calculating the diet recommendation, initially the deficit nutrition is calculated based on the food consumed for that day and sorted the input nutrients dataset based on the BMI value, and the deficit food will be filled from the sorted grocery dataset. Obesity parameter is used for food recommendation. According to obesity the diet recommendations are calculated to control fat levels.

3.1. Recommendation System at Client Side

At the front end, the user has register in the application to login and need to enter the grocery data available in user's food pantry of the user's interest and food consumed on that day along with his personal information to calculate BMI. Based on these inputs recommendation system gives nutrient diet suggestions, deficiencies in consumed food logs and display the deficit nutrients to fulfill the nutrition food to the user to fill the nutrition for that day.

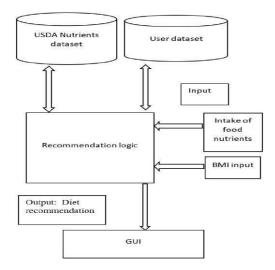


Figure.1: Client-side Nitration diet recommendation system

In this paper, we can provide an informative and user-friendly application that provides



food suggestions, nutrition's in food, deficiencies, quetelet Index (BMI) and tracking of his food habits of the user. This application is designed to provide a framework for true nutrient tracking and feedback.

3.2. Recommendation System at Server Side

At server-side nutrition diet recommendation application runs in React.js web browser framework. It is efficient, flexible and declarative JavaScript library fir building UI components. React is an open-source, front end applications and build one or more nested applications.

Express is a flexible Node.js web application framework to rapidly develop Node based web applications. Express is a middleware to respond HTTP requests. Express application uses request and response callback objects. Node.js is an open source, cross platform, back-end, JavaScript environment to run the web application outside the web browser. MongoDB is used along with Node.js. With MongoDB reading data from grocery data, inserting, deleting, and updating data is done.

Application	p A Mongo DB DB p Driver Express Node.js
Browser lient machine	Back-end server



Figure 2 Server-side Nitration diet recommendation system

A memory-based collaborative recommendation engine algorithm is used in this application. Other hybrid approaches and recommendations are generated based on both collaborative filtering and content-based filtering recommendations. JSON or Java Script Object Notation is a web application format used to exchange information between applications to communicate with each other.

We build this application nutrition diet recommendation system with a node express application along with react browser application with mongo DB server to store and serve data.

Volume 15, Issue 04, April 2025



JavaScript, CSS, and HTML languages are used to develop the nutrition diet recommendation system. The main reason for using Javscript is due to the vast variety of available libraries as open source and user friendly. The nutrients are taken from mongo DB database directories foods.js and users.js and recommended from USDA API to proper serving size from database.

4. METHODOLOGY

Dataset will be gathered from USDA database who is responsible for storing food nutrition information. Grocery data is created by user as per his food interest.

As a first level Quetelet Index (BMI) and food consumed in that day from the grocery data will be taken as input and at second level we will query nutrition information for the user pantry data from the USDA database. According to user's BMI food nutrition's are recommended to complete the nutrition food for user interest and health conditions. The deficit nutrition food, available food items, food list, tracking of every day nutrition factors, suggestions, and symptoms are provided in this nutrition diet recommendation system web application.

The collaborative filtering method do predictions based on the user's grocery data, USDA API datasets and deficient nutrients. Content-based filtering recommends food items based on a comparison between the content of the food items and a user's pantry data.

5. FLOW OF THE PROCESS

In this application memory-based Content-Based and Collaborative recommendation engine algorithms are used to recommend healthy eating habits of the user's interest.

fig 2. shows the flow of the food recommendation system.

Step 1: enter the BMI index of the user to create user profile.

Step 2: Enter the consumed food items from the user grocery.

Step 3: Send a request to USDAAPI to get consumed diet information.

Step 4: Filter the nutrition factors and find the deficit nutrients.

Step 5: Cluster the nutrients with nutrients in food intake.

Step 6: Apply recommendation engine algorithms on user's food intake and profile.

Step 7: Display deficit nutrients, food items, food list, symptoms, and suggestions.



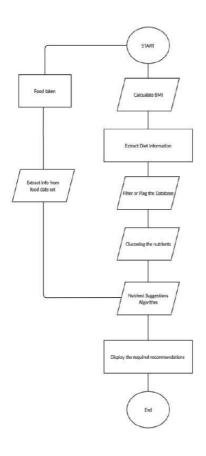


Figure.3: Flow diagram of nutrition diet recommendation system

We query the USDA dataset based on input grocery datasets and we recommend the energy required for the user in that day. We extract recommended nutrients using sorting and memory-based collaborative and content-based recommendation engine algorithms in this applications. All the nutrients are clustered together and shares to the user in a systematic way. Along with the other module, the user can search about the food he wants to know the food combinations to have an appropriate diet input to the dataset. The previous diet intake history also available for user.

6. RESULTS AND OUTPUT

□ Install Node.js source code and NPM from browser to run application . NPM stands fir Node Package Managet, which is repositiry for developing and sharing JavaScript code.

 $\hfill\square$ Run the application in React web browser.

• After register with username, mail id, and create a password to use this recommendation system. Login with registered username and password.

IJARST	In Science & Technology A peer reviewed international journal ISSN: 2457-0362
	Login Register
	Usemame
	Password

	Login
	Login
	Login
	Login
	Mitti Stored - Kanton Hannel Hanne - Kanton Kanton - Kanton ogged Food
	MidRicond Feature Hanse Factorian Reputation Exclusion for Autom Opgoed Food Designation Barrier Case for basis Case for basis Opgoed Food Designation Barrier Case for basis Sec. Case for basis Sec. for basis Table 2004 American term in 100 for for term for basis Barrier Barrier Hanse for term for basis Sec. for basis Sec. for basis
	PLATFICOMY Functions from Place From Andrew Engenesise Enderson and Plane Organical Frond Dama Descriptions Enderson Calls for March Calledon Verson. 35 1
	Nutricident Security (serve flucture flucture) Logenskie Security (serve flucture) Security (serve fluctur
	Nutricident Security (serve flucture flucture) Logenskie Security (serve flucture) Security (serve fluctur



 \Box Consumed food log of the user is entered by the user and create a new food log.

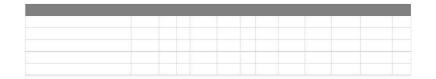
Edit User Profile			
1.54			
weideus (a) scoló			
40			
090			
2.6			
lander:			
atoty carell			
very Active 🔍 👻			
3MI :21			
	mal weight Overw 18.5 - 25 25 -		
Solomil Changes			
Nutrificient finaling index	d Sinder Tood An Italia, Suggestur	n Selecterate SkiProfite	
Photo and a second s	d Nacional Transformation - Supportion	n Debinerin Sikhulla	
lutrient Tracker	d Same Tool Judit. Sugartin	n Talaanin Silabada .	
lutrient Tracker	d Savety - Fried Ann Balletin - Er appred vi	n Debrander R.P.Patha	
Protein	Carbs	Fats	Sodium
tutrient Tracker	50 N		Socilium Teaceana Jan Alacana 1999 In Concerne Units 1997 In
Protein	Carbs	Fats	Socium Tecnerren fanse - 1991 ng
Protein	Carbs	Fats	Socium Terreno da Anno 1989 Companya Santa
Protein Protein Protein Protein Protein Protein	Carbs Feedback Annual States	Fails Percentermental Alexandre 100 g	** Constraint for a set of the se
Protein Protein Protein Concern (19) y Calcium	Corbs Preserve de Arorer , bis y Coronand hatty (15g Iron	Forts Percent and Poster 10 a Concentration 10 a Vitamin C	Vitamin A
Autrient Tracker	Carbs	Fats Percent Annual Annua	Vitamin A
Protein Protein Protein Concern (19) y Calcium	Corbs Preserve de Arorer , bis y Coronand hatty (15g Iron	Forts Percent and Poster 10 a Concentration 10 a Vitamin C	Vitamin A
Protein Protein Protein Concern (19) y Calcium	Corbs Preserve de Arorer , bis y Coronand hatty (15g Iron	Forts Percent and Poster 10 a Concentration 10 a Vitamin C	Vitamin A
Protein Protein Protein Converted Anarch (19) a Converted Anarch (1	Corbs Preserve de Arorer , bis y Coronand hatty (15g Iron	Forts Percent and Poster 10 a Concentration 10 a Vitamin C	** Constraint for a set of the se

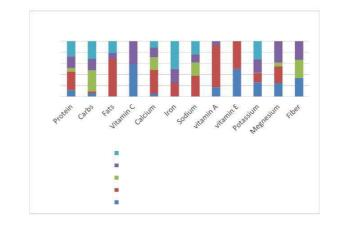


Figure 5: Consumed food log page



User profile is created by height, weight, age, gender and activity levels to estimate the BMI of user.





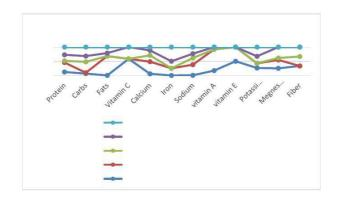




Figure 6: Edit User Profile log page



□ Nutrition tracker estimate consumed food nutrients and display every individual nutrition values.

□ Food items available in the database is displayed for the user. From this user select food items to fulfill the nutrients for user. Food nutrition statistics based on USDA organization.

In nutrition diet recommendation food consumed by the user is taken input given by the user. Food consumed by the user can be taken as primary key elements. Input is taken from user's grocery data. The nutrition suggestions are recommended by calculating t he nutrition present in intake food and calculate is it enough for the user according to his BMI .If nutrition is not satisfy the user intake food deficit nutrients are recommended to complete the nutrition diet recommendation for the user on that day.

The food consumed table shows the food nutrients protein, carbs, fats, vitamin C, calcium, iron, sodium, vitamin A, vitamin E, potassium, magnesium ad fiber with their presence in every 100-gram food.

Intake food in this application is combination if food elements, like snakes, lunch, dinner menu is taken as intake food. According to these combinations the input is taken and recommend the nutrient diet recommendations of the user.

Food consumed by the user and its nutrient values are taken as an input. Food consumed by the user and its nutrient values are taken are displayed below:

((nutrients measured in				
Table 1: consumed food details in a day by user							grams)				
	Carbs Fats Vitamin C Calcium Sodiu						vitamin A vitamin E Potassium				
Name	Protein	lron m				Megnesium Fiber				iber	
			0.00					0.01 0.00			
Tomatoes,raw	4	4	00	0.014 0.01	0	5	0.042	0.001	0.237	1	1
Egg omelet made with					0.0	0.40				0.01	
butter	11	2	13	00.077	1	4	0.185	0.001	0.15	3	0
										0.00 (0.00
Rice noodles, cooked	2	24	0	0 0.04	0	0.25	0	0	0.004	3	1
					0.0	0.16				0.01 (0.00
Biryani with chicken	7	13	2	0.010.031	1	2	0.019	0	0.223	7	1
Snacks, rice cakes, brown rice,					0.0	0.25					
multigrain	9	20	4	00.021	2	2	0	0	0.294	0	0

Consumed food nutrition chat shows the nutrient values of intake food nutrition values. The consumed food chart is displayed below:



Rice noodles, cooked	60%
Egg omelet made with butter	40%
Tomatoes,raw	20%

Chart 1: Consumed food chart

The recommendation output chart shows the deficit levels of intake food nutrients. According to this chart the nutrition diet recommendation system recommends the deficit food nutrients. With this chart the recommendation system suggests users to fill nutrition with preferred food intake recommendations.

Food nutrition statistics based on USDA organisation. USDA is a food database; the nutrient values and weights are organised for the food items. With nutrition values calculate food intake data with their respective nutrient values. The JSON version database is used to recommend dietary intake food of user. Our recommendation system suggests nutrition dietary from this USDA database.

Sample food nutrition information of USDA dataset is displayed below:

Table 2 Sample food nutrition information for 100 grams of grocery.



A peer

In Science & Technology

www.ijarst.in

viewed international journal ISSN: 2457-0362

Protei Carbs Fats Vitamin C Calcium Sodiu vitamin A vitamin E Potassium **Megnesium Fiber** S no Name n Iron m 42 1Tomatoes,raw 1 g 4 g 0 g 14 mg 10 mg 0 mg 5 mg mg 1 mg 237 mg 11 mg 1 mg Egg omelet made with 1 mg 404 13 g O 185 2butter 11g 2g mg 77 mg mg mg 1 mg 150 mg 13 mg 0 mg 0 mg 250 3Rice noodles, cooked 2 g 24 g 0 g 0 mg 4 mg mg 0 mg 0 mg 4 mg 3 mg 1 mg 162 19 4Biryani with chicken 7 g 13 g 2 g 10 mg 31 mg 1 mg mg mg 0 mg 223 mg 17 mg 1 mg Snacks, rice cakes, brown rice, 2 mg 252 5multigrain 0 mg 0 mg 294 mg 0 mg 0 mg 9 g 80 g 4 g 0 mg 21 mg mg Restaurant, Chinese, Lemon 14 g 2 252 6chicken 12 g 21 g mg 40 mg 1 mg mg 3 mg 1 mg 161 mg 16 mg 1 mg Crisp, apple, apple 1 mg 169 29 7dessert 2 g 31 g 3 g 2 mg 35 mg mg mg 0 mg 83 mg 8 mg 2 mg Rice with deans and 2 mg 177 8tomatoes 4 g 19 g 4 g 3 mg 34 mg mg 5 mg 1 mg 222 mg 24 mg 4 mg 158 123 9Egg curry 3 g 7 g 4 g 10 mg 39 mg 1 mg mg mg 1 mg 209 mg 19 mg 2 mg Meat with gravy, NS as to type of 2 mg 360 10meet 22 g 2 g 7 g 0 mg 8 mg mg 0 mg 0 mg 188 mg 15 mg 0 mg

Application output with recommended data.

Table 3 Project Application output

	Carbs Fats Vitamin C Calcium				Sodiu	vitamin A vitamin E Potassium					
Name	Protein			In	on	m			Megnesiun	ı Fik	ber
						0.00				0.	.00
Tomatoes,raw	4	4	00	0.014 0.01	0	5	0.042	0.001	0.237 0.011	L	1
Egg omelet made with						0.40					
butter	11	2	13	00.0770.	01	4	0.185	0.001	0.15 0.013	}	0
										0.	.00
Rice noodles, cooked	2	24	0	0 0.04	0	0.25	0	0	0.004 0.003	}	1
						0.16				0.	.00
Biryani with chicken	7	13	2	0.010.0310.	01	2	0.019	0	0.223 0.017	,	1
Snacks, rice cakes, brown rice,						0.25					
multigrain	9	20	4	00.0210.	02	2	0	0	0.294 ()	0



In Science & Technology A peer reviewed international journal ISSN: 2457-0362

www.ijarst.in

7. CONCLUSION

In this project, we can provide nutrition recommendations based on BMI calculations in an informative and user-friendly environment. In this food recommendation application, we focus on daily diet plan and nutrition need. According to user food preferences and consumption we get suggestions, food nutrition's, deficiencies and tracking history of his food habits. In this application Content-Based Filtering and Collaborative Filtering methods are used to get users choice of his food recommendation for the daily nutrition with the help of USDA dataset and grocery data, the nutrition diet recommendations will help the user to maintain and improve their health conditions.

REFERENCES

 Raciel yera toledo, Ahmad a. Alzahrani, and Luis Martínez, "A Food Recommender System Considering Nutritional Information and User Preferences", IEEE ACCESS, August 2019

[2] H. Jiang, E.-C. Chen, Y.-W. Lo, "The application of topic algorithm to diabetic diet recommendation", January 2015

[3] ung-Hyun Lee, Jong-Hum Kim, Jee-Song Park, "Design of Diet Recommendation System for Healthcare Service Based on User Information", January 2009

[4] Rung-Ching Chen, Yu-Hsien Ting, "Dietary recommendation based on recipe ontology", Conference Paper · October 2014

[5] Vijay Jaiswal, "A new approach for recommending healthy diet using predictive data mining algorithm", IJRAR March 2019

[6] FidelsonTanzil, Lili A Wulandhari, Sani W. Isa, "Artificial Bee Colony — Based for dietary recommendation in daily nutrition requirements", Conference Paper · November 2016 Mohd Afisi, Mohd Shukran, Yuk Ying Chung, "Artificial Bee Colony based Data Mining Algorithms for Classification Tasks", August 2011

[7] Chang-Shing Lee, Mei-Hui Wang, Hani Hagras, "A T ype-2 Fuzzy Ontology and Its Applications to Personal Diabetic Diet Recommendation", IEEE Transctions On Fuzzy Systems, Vol. 18, NO. 2, APRIL 2010

[8] Xiaoyan Gao, Fuli Feng, Xiangnan He, Heyan Huang, Xinyu Guan, Chong Feng, Zhaoyan Ming, and Tat-Seng Chua, "Hierarchical Attention Network for Visually-aware Food Recommendation", arXiv:1810.05032v3 [cs.IR] 6 Jan 2019

[9] Madhu Raut, Keyur Prabhu, Rachita Fatehpuria, Shubham Bangar, Prof. Sunita Sahu, "A Personalized Diet Recommendation System using Fuzzy Ontology", International Journal of Engineering Science Invention (IJESI), March 2018

[10]Raza Yunus, Omar Arif, Hammad Afzal, Muhammad Faisal Amjad, Haider Abbas, "A Framework to Estimate the Nutritional Value of Food in Real Time Using Deep Learning Techniques", IEEE Access, January 2019

Raza Yunus, Omar Arif, Hammad Afzal, Muhammad Faisal Amjad, Haider Abbas, Hira Noor Bokhari, Syeda Tazeen Haider, "A Framework to Estimate the Nutritional Value of Food in Real Time Using Deep Learning Techniques", IEEE Access, January 2019